

THE WORLD'S GREENEST SPAS



₩ellis° 2023. LIFE SPAS



Europe's leading spa manufacturer wellis.com



Since the company was founded in 2003, more and more people are choosing Wellis products in the whole world. The increasing demand for a healthy lifestyle increases the demand for quality wellness products. Thanks to continuous development and growth, Wellis has now become the largest hot tub manufacturer on the European market and already has a significant share in the American market.

We produce hot tubs, swim spas, their associated thermal covers, and spa side cover panels at a total area of 30,000 m². The construction and continuous expansion of the huge plant, which is equipped with modern production tools was motivated by the growing market demand and the pursuit of quality manufacturing technology. Our products are stored in several warehouses. We currently sell 30,000 Wellis hot tubs per year at more than 1000 points of sale worldwide.

We have been developing our new product line for more than 3 years. Countless licences, thousands of work hours, and a multitude of our own innovations that we are already extremely proud of will be represented in our new models. Faithfully to our company, we want to

introduce perfect, user - friendly and environmentally friendly products to the market, as it is increasingly important today to pay attention to the needs of our customers, but at the same time protect our Earth. The primary goal of our company is to provide the same or even better wellness experience for our customers using as little energy as possible. There will be significant changes in the technological structure of our spas, and they will also get a renewed design.



"I was an active teenager; I travelled the world and was continuously on the hunt for new business opportunities. I worked on importing jeans from Asia and I always wanted to learn and expand. The real success in business found my brother and me in producing spas and together we created Wellis, Europe's leading hot tub company. In the beginning, we imported spas and hydromassage tubs as ready-made, preassembled products. The year 2010 was to be a gigantic milestone in Wellis's and our lives, which is when we started manufacturing spas.

We started building the factory in the spring of 2008, and a few months later the global financial crisis broke out, then the great economic recession started. Everyone tried to talk me out of starting to manufacture hydromassage hot tubs in the middle of the crisis, since they absolutely count as a luxury item. The company's management didn't endorse starting manufacturing, either, but I decided to go for it. To put it delicately, neither starting to make the products, nor introducing our own hot tubs to the European market was easy. Fortunately,

we could say the rest is history, since our efforts were crowned by such success that manufacturing products ended up pulling the company out of the crisis. As our next great leap, I would name breaking into America, the native land of hot tubs, where in the last 2-3 years we have been growing our roots and introduced the brand named Wellis. Parallel to expanding our business in the USA, we would like to grow on. It is a glorious thing to be on the cutting edge, but it's an even greater responsibility!"

Zsolt Czafik CEO and Akos Czafik CEO of Wellis Hungary



GREEN ENERGY SUSTAINABLE PRODUCTION TECHNOLOGY

Instead of long-term visions, a sustainable economy has become part of everyday life at the company. In the last few years, our company has placed increasing emphasis on the elements of the environmental-friendly and sustainable model.

Our efforts are based on two essential pillars: the first one is to optimize our production process, and the second is to educate our customers about energy and water-saving aspects, considering the environmental factors.

Here are some processes which were introduced into the daily life of our company:


- Recycling unnecessary substances with a special shredder.
- Producing abs (acrylonitrile-butadiene-styrene) from recycled plastic.
- Using low consumption pumps in spas.
- Various developments in the name of renewable energy, like integrating solar systems into our products.
- Shortening transport routes around the world and coordinating production and sales activities.
- New, energy-efficient hot tub



SAVE THE RAIN FOREST

In the process of our manufactoring technology, we pay special attention to environmental awareness, so we completely eliminated the use of wood during the production and replaced it with recycled materials.

This is how we protect our rainforests and nature. In order to achieve the most effective recycling, Wellis is not afraid of technological innovations either.





Energy Efficiency

QUALITY ASSURANCE

Our quality is continuously benchmarked against the highest German production Standards under the TÜV certification protocol that we subscribe to. This ensures we constantly meet and exceed all relevant International quality standards.

We are proud of this commitment to excellence and the clear differentiation from our market competitors that it affords us. Our TÜV certificate guarantees that our products are of excellent quality, and are regularly and independently monitored to meet and exceed


the highest manufacturing standards. The CE label on all our products reassures our customers that the design and build meet or exceed all relevant EU standards.



THE RESULT OF 3 YEARS **OF DEVELOPMENT**



Wellis[°] 2023. LIFE SPAS



The Wellis R&D team has been working for 61 patents are already registered in Europe; 3 years on the new product portfolio, which

14 in the US. Also there is a world patent will be revolutionary throughout the world. for the eletric water diverter. Technology breakthroughs result in energy-efficient and environment-friendly solutions.

ENVIRONMENTAL AWARENESS AND SAVING ENERGY Energy-efficient solutions while also preferencing sustainability and environmentally conscious production technologies.

With this in mind, it was obvious that our new and renewed products would also be produced in accordance with these standards.

This is the reason our revised logo was named Life, which name will be carried on by both our product families: Peak and CityLife.

ENERGY EFFICIENCY



WATER TREATMENT



DESIGN, APPEARANCE



FOCUS ON ENERGY EFFICIENCY

Wellis Makalu Life

with SMART-in Step system

2.9 kWh / day 370 EUR / year*

A7LC

Full foam (CEC)

3.96 kWh / day

505 EUR / year*

Bullfrog Hot Spring Envoy

Full foam (CEC)

4.45 kWh / day

568 EUR / year*

Jacuzzi J-475

Chinese spa


(CEC)

(CEC)

5.47 kWh / day 698 EUR / year*

10.00 kWh / day 1 277 EUR / year*

*Sources: CEC - California Energy Commission; Wellis - Based on Wellis measurements with Smart-In Step System, California Energy Commission data: water 39 °C, air 17 °C, filtering 1×2 hour. 1kw = 0.35 cents average calculated: https://ec.europa.eu/eurostat/statistics-explained/index.php/Electricity_price_statistics



NEW WATER DIVERTER: wowsystem

Our improved electric water diverter replaces the large manual diverter. Our device fills the same function and comes with a smaller panel with buttons for easy use.

The electric water diverter makes for a gentler massage experience due to the fact that after activating it, the speed of the water increases gradually. Thanks to the automation, we've built a new massage experience into the tub: the gradual changing of the direction of the massage every five seconds creates a pulsing effect, providing an even more authentic feeling of a traditional massage.

Concerning the water current, we combined the massage strength of two older-model

massage pumps in only one by straightening the pipes and installing the new water diverter. This way, the consumption of energy while in use has been reduced to half the previous amount.

Wellis made an energy efficient water diverter, which patent is registered in 152 countries.

Compared to our competitor's solution, it has 23% higher pressure with approx. 30% less energy consumption. Moreover, we compared it to our previous models, and the results were **75% higher pressure** with approx. **41% less energy** consumption.

WELLIS EVEREST WITH OLD WATER DIVERTER To reach 12 PSI massage feeling needed:

2x3HP+2x2HP pumps and 7400 W

WELLIS EVEREST LIFE WITH NEW DIVERTER To reach 12 PSI massage feeling needed:

2x3HP pumps and 4400 W






New Life Line Video


NEW SCANDINAVIAN INSULATION

All our spas were given a new kind of In the tray, instead of the previous **POLYFOAM** Scandinavian insulation 3.5 cm of **POLYFOAM** boards have been installed into the spa's holding frame instead of fastening them to the outer casing. It is dimensionally accurate for the frame's inner measurements and can be easily in- or uninstalled.

insulation, we implemente the best insulator we could find: the air. We achieved this by installing an ABS sheet 3 cm from the bottom plate, creating insulating air pockets.

The foam insulation under the rim has also been exchanged for an aesthetically more pleasing 3.5 cm **POLYFOAM** insulation.










The heat pump can be stowed under the larger step. The heating of the water can be maintained more cost efficiently, without affecting the product's aesthetics.

The Smart-In step with a built-in heat pump can heat or cool temperatures from -5°C up to +40°C, through which 70-75% of heating energy may be saved. Inside the steps, we designed storage compartments, in which the users may: store towels or chemicals, and there is also a compartment for charging cell phones, which comes equipped with a USB hub.

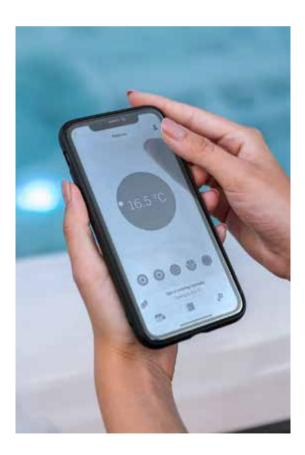




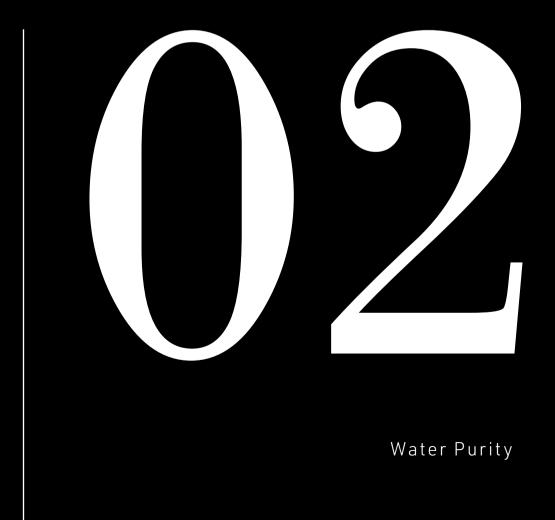
SMARTPHONE APPLICATION

Control your spa from home or while you are on the road with the Wellis Smartphone™ app!

Available for both iPhone and Android smartphones. Set the desired temperature and other functions from your phone, before you head over to the holiday house, so that by the time you arrive you will have a heated, ready-to-use spa waiting for you, providing you with all the benefits and positive effects of a Wellis hydromassage.









WATER PURITY

All Wellis spas use a multi-stage filtration and sanitation system that ensures crystal clear, safe bathing water with the minimum of user input.

The process starts with our special antimicrobial cartridge filters. The low energy eco-circulation pump draws spa water through these filters where any tiny particles are trapped. The antimicrobial coating then helps to destroy any bacteria that may be attached to the filtered particles, preventing growth and smells and ensuring the filters are easily cleaned and returned to service many times over.

Once the spa water has been filtered it passes through the heater and then the eco-circulation pump. Next it is passed through sanitation device that we fit.

Although a spas bathing water can be kept safe by chemicals alone, an electronic sanitation device will greatly reduce the amount of these chemicals that are required, and hence improve the quality of the water for bathers. Every spa we make is fitted with this device: 0ZMIX[™] system.

Our filters ensure the purification of the water several times a day, leaving no dirt on the floor. Our antimicrobial spa filter cartridges are designed to provide an unsurpassed level of leisure water cleansing.





CRYSTAL CLEAN SYSTEM

Thanks to the pipe with a diameter of 48 millimeters, the motor circulates more water and does so faster, thus filtering the water more speedily. The new circulation jet has been designed to have 3 zones, where 2 zones are pointed downwards to stir up the sandand dirt from the bottom of the hot tub.

The zone in the upper area then directs the water into the filter.





$OZMIX^{TM} SYSTEM$

During Wellis developments, in the disinfection phase the tests showed that the ozone systems we are using are the most efficient for disinfection. The efficiency of the disinfecting effect can be increased by the mixing of ozone in the water.

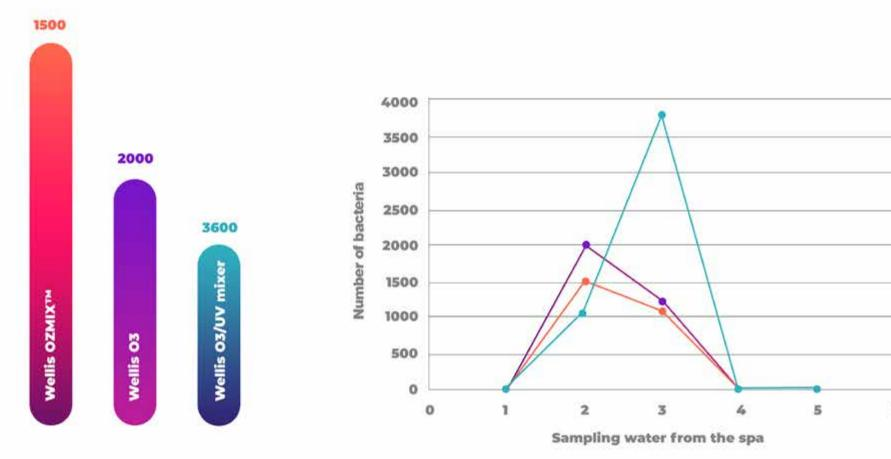
To facilitate this, we have created the OZMIX[™] system, that proved to be more effective than comparable disinfection systems by adding chlorine and the right amount of ph.

Our goal is to find the best possible disinfection


mode and reduce the amount of chemicals which are currently in use.

We tested the OZMIX[™] system on all the bacterial strains in our hot tubs and, as in the cases above, it performed better than the other disinfection systems. For all bacteria in our hot tubs, the previously used O3 + UV showed more than 4,000 units of bacterium colonies, while after using the ozone mixer, less than half of the O3+UV test results, only a total of 1,500 units of bacterial colonies where indicated.










₩ellis° 2023. LIFE SPAS



IN-LINE WIS



- This useful, built-in accessory provides 24hour monitoring of your spa's water quality status via your smartphone.
- required amount of chemicals.
- Since this is a built-in system, it does not disturb us during rest, it is a completely new system, developed by Wellis
- The machinery also provides the exact and You can download the WIS application from Google Play or App Store.



App Store



Google Play



AQUASOUL MAX SOUND SYSTEM

AQUASOUL[™] PRO 4.1 SOUND SYSTEM (PEAKLIFE)

The Wellis AquaSoul[™] Pro sound system features the newly developed, top-quality waterproof elements. You no longer need to bother with MP3 players, or any other cable-connected devices because the built-in receiver is true Bluetooth so its even connectable via your mobile phone. 4-channel amplifier with a Bluetooth receiver, Subwoofer (288 W),hided- 50 W each, 2 built-in speakers - 35 W each are part of the AquaSoul[™] Pro 4.1 sound system.

AQUASOUL SOUND SYSTEM 2.1 with subwoofer (PEAKLIFE)

The sound system installed in PeakLife spas

features the latest, high-quality, waterproof elements. Extended Bluetooth range, stronger subwoofer (300 W), modern speaker design. Can be connected via mobile phone.

MYMUSIC 2.0 (with 2 speakers) (CITYLIFE)

The watertight elements installed for the myMusic[™] sound system are of the latest design and highest quality. There will be no more trouble with Mp3 players, or other external units, since you can connect to the built-in receiver unit from your mobile phone via Bluetooth









Experience and Design



COLOR THERAPY (MOOD LIGHTING)

Our chromotherapy system is based on lights of four different colours: green, yellow, blue, and red. These can be set to fade gently through the spectrum or, by a simple touch of the spa's control panel can be fixed on the single colour most beneficial to your mood.

LIGHTSIDE[™] SPA CABINET

Wood-like, wide horizontal side and corner bars. These elements add an intimate atmosphere to the appearance of the spas. The cabinets are available in grey and brown colour. Besides this, our new spa side cabinet's futuristic look instantly flies us into the future. An LED strip runs along the side of the spa cover (PeakLife). The newly developed corner elements give a more modern and futuristic look to our new range of hot tubs..

NECK MASSAGE & HEADREST

Takes your daily stress off your shoulder and neck.



Advanced ergonomics, more comfortable design. The design of the headrest follows the line of the neck and head so you can relax more comfortably in our hot tubs.

FILTER HOUSING

Our custom-made filter housing has an outstanding design, which complements the shades of the spa acrylic. Filters can be replaced easily with one move, anyone can do it easily. We made a unique, lighting design, which makes the hot tub more modern.

WATERFALL

Sit under the cascading water and enjoy a soothing neck and shoulder massage. This accessory is a new development of Wellis, there is no other product on the market that is similar to it.





We designed the 7" rotating infinity jet

The infinity jet makes the massage experience even more enjoyable by massaging a larger portion of the body and doesn't only move up and down, it draws an infinite figure eight as it turns.







Wellis° 2023. LIFE SPAS



In our spas we call this mood lighting. Our chromotherapy system is based on lights of four different colours: green, yellow, blue and red. These can be set to fade gently through the spectrum or, by a simple touch of the spa's control panel can be fixed on the single colour most beneficial to your mood.

When connected to our SmartTouch control systems, in.mix transforms our touch screen to real lighting consoles with a perfect interface. Create your personalized ambiance easily with an infinite selection of colors and a lightintensity dimmer. In.mix can drive and control up to three light zones in or around your spa,



CHROMOTHERAPY

Recently much scientific research has been carried out to identify particular beneficial effects of each part of the colour spectrum. The application of this knowledge is now known as chromotherapy and is widely used for helping with relaxation, destressing and mood enhancement.

IN.MIX COLOURTHERAPY MOODLIGHTING

(inner, rim, cabinet). The color selection can be independently managed or synchronized to create stunning visual ensembles.

In.mix comes with a built-in power supply and can be connected to your spa's control system. It can illuminate the water of your spa or create accent colors around it.

LIGHTING JETS

Wellis came up with countless patents for its new models, one of is the lighting jets, which is a special feature. The jets are illuminating not just themselves, but also the surface around them. The interior of the spa is more modern, its futuristic appearance is like sitting in a spaceship, there is nothing like this on the hot tub market yet. This not only gives the spa a more modern appearance, but also a larger lighting surface.

RIM LIGHTING

The rim lighting is a separately controllable

lighting and design element located under the enrichments, the cup holder, the taps, and the filter housing. You can control them at the same time, they can differ from the lighting of the jets.

LIGHTSIDE[™] CABINET SYSTEM (PEAKLIFE)

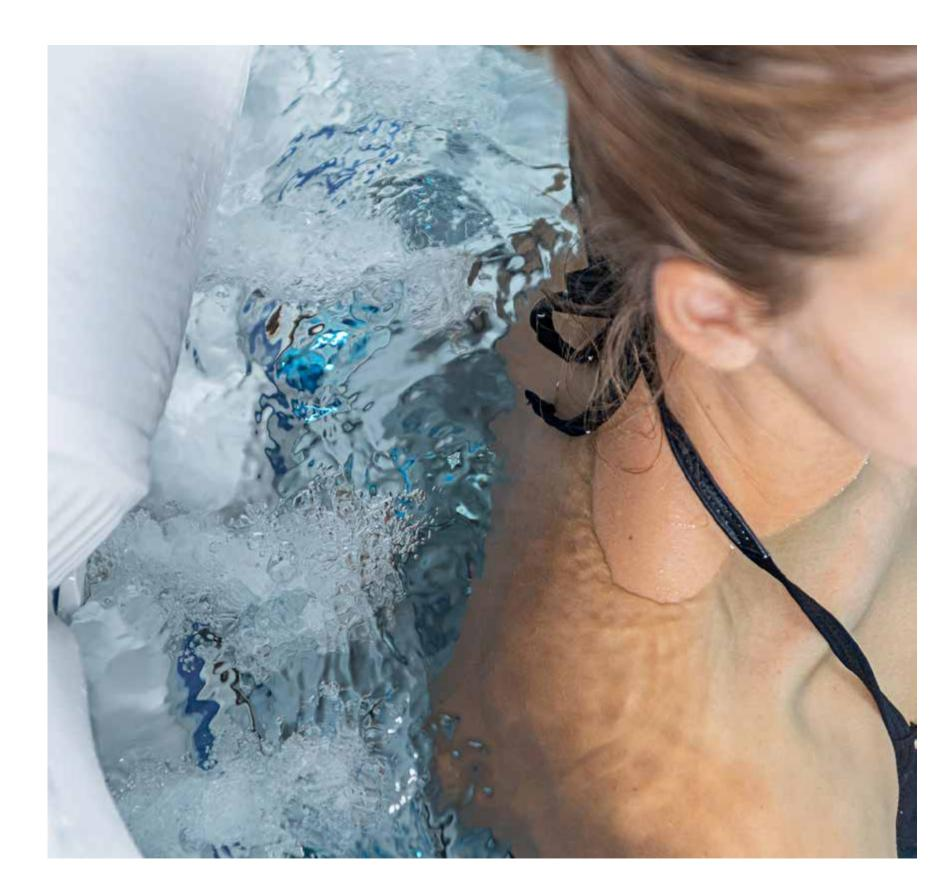
The LightSide[™] cabinet system appears in Wellis' new spas, which includes hidden lighting under the corner elements, and an inhouse developed LED strip, which runs along the side cabinet of the hot tub. The light can be adjusted separately, the integrated LED strip gives a special atmosphere while relaxing.

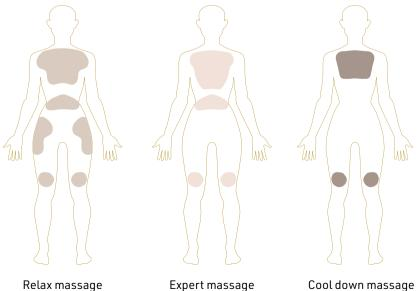
CENTRAL LIGHTING

All of the hot tubs have a central, underwater lighting, which lights the water of the entire spa.









MASSAGE OF WELLIS

RELAX MASSAGE SEAT

It targets the regeneration of the shoulder girdle and the longitudinal trunk muscle tissues, as well as the hip flexor muscles and the knee extensor muscles the muscle groups most exposed to everyday loads.

EXPERT MASSAGE SEAT

Its adjustable jets can have physiological effects with customized directions and strength.

COOL DOWN MASSAGE SEAT

The armchair design provides relaxation after training; its psychical and calming effect should be mentioned in addition to the recovery of physiological functions.

FOCUS MASSAGE SEAT

It offers its user an experience similar to the Expert effect, relaxing the longitudinal trunk muscle

tissues, and passively exercising the hip and the thigh flexor and extensor muscle groups.

BODY FLOW MASSAGE SEAT

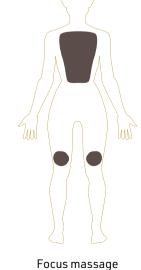
The massage seat with the most intensive physiological effect; in addition to the trunk's muscle fibers, it also has effects on venous and lymphatic circulation in the lower limbs, in this way bringing relief to vein valves.

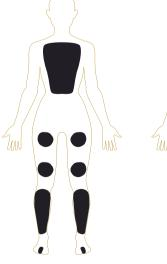
INTENSO MASSAGE SEAT

The most refreshing massage seat. The favorite of professional athletes. After exhaustive and intensive training, it ensures the regeneration of the most critical areas, the back and leg muscles Relax

* The layout of the jets may vary for each tub in the different seat designs.








Relax massage

Body flow massage

Intenso massage



COLOURS OF WELLIS







ACRYLIC COLOURS

We have a comprehensive range of 4 beautiful contemporary shades of acrylic for our spas that will harmonise with any setting – indoor or out: Sterling silver, Pearl white, Tuscan sun, Midnight canyon.

CABINET COLOURS

No more sanding, oiling, and messy maintenance of a traditional timber cabinet. Our spa cabinets are made of a UV-resistant polymer material that looks as good as real wood but is entirely maintenance-free.

PeakLife spas have the new LightSide™-design cabinet is paired with vertical corner elements, giving elegance to the models. Available in grey and brown colors.

CONTROL PANELS

SMARTTOUCH CONTROL PANEL (PEAKLIFE)

Full-featured keypad with color capacitive touchscreen display. Parting ways with physical buttons, keys, and overlays, our touchscreen keypad is fun to use, simple to learn and features an intuitive and engaging one-level menu interface.


bright enough to be seen throughout the day; simple enough to use in the middle of the night; affordable, yet solidly built.

AUXILIARY CONTROL PANELS (PEAKLIFE) 2 PIECES


The one single button is also an auxiliary keypad designed to be installed as a second keypad on your spa. It allows you to activate the spa pump associated with its respective section.

EASY7 CONTROL PANEL (CITYLIFE)

The Wellis Easy7 brings all the features you really need to one keypad. Compact, with a big LCD screen;







PEAK LIFE LINE

Everest Life Kilimanjaro Life Elbrus Life Teide Life Atlas Life Makalu Life Mandala Life Olympus Life







EVEREST LIFE

2 360 × 2 360 × 950 mm 2 reclining places, 3 sitting places



WIS Inline Light-zone 3 kW heat pump

3 kW heat pump

3 + 4 years for plumbing

Deluxe Edition

Berrye Fairiau	
Net weight / Water volume	452 kg / 1 382 l
Frame	WPS
Side cover	LightSide™ UV-proof wood textured
Reinforcement	Poli-MAX™
Insulation	Polyfoam (scandinavian 3.5 cm)
Total number of jets	68
Infinity jets	6
Min / Opt. power requirement	25A / 3 x 16A - 400V / 50Hz
Pumps	1 × 3 HP + 1 × 3 HP double speed
Circulation pump	W-EC pump (0.25 kW)
WOW system	electronic water diverter
Heater	3 kW
Control box / panel	Gecko (IN.YE-5) / SmartTouch
Auxiliary control panel	2 × 1 buttons
Water sanitization	Ozmix™ system (Ozone + mixer)
Cartridge filter	3 × MicroPlus antibacterial
Flat fountain jets	2 × 1 lighting
Waterfall	1 lighting
Light-zone system	1 zone: Central lighting 2 zone: Rim lighting 3 zone: Cabinet & corner lighting
Sound system	Aquasoul™ Pro 4.1 hidden
Remote spa control	SmartPhone app with wifi connection
Thermo cover	standard - 12 cm
Premium Edition	
WIS Inline system	built-in water analyzer
Light-zone system	lighting jets
3 kW heat numn	

Smart- In step prepared to heat pump location

Deluxe Edition Options

Smart- In step prepared to heat pump location

Guarantee options

3 + 2 years for plumbing



New lighting waterfall



New Intenso massage seat with infinity jets

ACRYLIC







SIDE COVER





grey

brown







KILIMANJARO LIFE

2 360 × 2 360 × 950 mm 1 reclining places, 5 sitting places




Net weight Frame Side cover Reinforcem Insulation Total numbe Infinity Min / Opt. p Pumps Circulation WOW syster Heater Control box Auxiliary co Water sanit Cartridge fi Flat fountai Waterfall

3 kW heat pump

3 + 4 years for plumbing

Deluxe Edition

Net weight / Water volume	454 kg / 1 450 l
Frame	WPS
Side cover	LightSide™ UV-proof wood textured
Reinforcement	Poli-MAX™
Insulation	Polyfoam (scandinavian 3.5 cm)
Total number of jets	59 jets
Infinity jets	6
Min / Opt. power requirement	25A / 3 x 16A - 400V / 50Hz
Pumps	$1 \times 3 \text{ HP} + 1 \times 3 \text{ HP}$ double speed
Circulation pump	W-EC pump (0.25 kW)
WOW system	electronic water diverter
Heater	3 kW
Control box / panel	Gecko (IN.YE-5) / SmartTouch
Auxiliary control panel	2 × 1 buttons
Water sanitization	Ozmix™ system (Ozone + mixer)
Cartridge filter	3 × MicroPlus antibacterial
Flat fountain jets	2 × 1 lighting
Waterfall	1 lighting
Light-zone system	1 zone: Central lighting 2 zone: Rim lighting 3 zone: Cabinet & corner lighting
Sound system	Aquasoul™ Pro 4.1 hidden
Remote spa control	SmartPhone app with wifi connection
Thermo cover	standard - 12 cm
Premium Edition	
WIS Inline system	built-in water analyzer
Light-zone system	lighting jets
3 kW heat pump	
Smart- In step prepared to heat n	nump location



Deluxe Edition Options

Smart- In step prepared to heat pump location

Guarantee options

3 + 2 years for plumbing



Infinity foot massage



Foot, calf and thigh massage in one reclining place

ACRYLIC







Tuscan sun

brown

SIDE COVER





grey







ELBRUS LIFE

2 360 × 2 360 × 950 mm 7 sitting places



Net weight Frame Side cover

> Reinforcem Insulation Total numb

> > Infinity

Min / Opt. Pumps

Circulation WOW system

Heater Control box

Auxiliary c

Water sanit Cartridge

Flat fountai

Waterfall Light-zone

Sound syste Remote spa Thermo cov

Premium

WIS Inline Light-zone 3 kW heat pump

3 kW heat pump

Guarantee options

3 + 4 years for plumbing

Deluxe Edition

nt / Water volume	452 kg / 1 500 l
	WPS
r	LightSide™ UV-proof wood textured
ment	Poli-MAX™
ı	Polyfoam (scandinavian 3.5 cm)
ber of jets	61 jets
y jets	4
power requirement	25A / 3 x 16A - 400V / 50H
	1 × 3 HP + 1 × 3 HP double speed
n pump	W-EC pump (0.25 kW)
tem	electronic water diverter
	3 kW
ox / panel	Gecko (IN.YE-5) / SmartTouch
control panel	2 × 1 buttons
nitization	Ozmix™ system (Ozone + mixer)
filter	3 × MicroPlus antibacterial
ain jets	2 × 1 lighting
	1 small, lighting
e system	1 zone: Central lighting 2 zone: Rim lighting 3 zone: Cabinet & corner lighting
stem	Aquasoul™ Pro 4.1 hidden
pa control	SmartPhone app with wifi connection
over	standard - 12 cm
n Edition	
e system	built-in water analyzer
e system	lighting jets



Smart- In step prepared to heat pump location

Deluxe Edition Options

Smart- In step prepared to heat pump location

3 + 2 years for plumbing




WellDome foot massage system



Hidden speakers with lighting

ACRYLIC







SIDE COVER

brown







Deluxe Edition

Net weight Frame

Side cover Reinforcem

Insulation Total numbe

Infinity j

Min / Opt. p

Pumps

Circulation Heater

Control box

Auxiliary co Water sanit

Cartridge fi Flat fountai

Waterfall Light-zone

Sound syste

Remote spa Thermo cov

Premium Edition

WIS Inline Light-zone 3 kW heat p Smart- In st

3 kW heat pump

Guarantee options

3 + 4 years for plumbing

TEIDE LIFE

1 600x2 150x865 mm 1 reclining place, 2 sitting places





t / Water volume	311 kg / 750 l
	WPS
	LightSide™ UV-proof wood textured
nent	Poli-MAX™
	Polyfoam (scandinavian 3,5 cm)
ber of jets	32
jets	2
power requirement	16A / 25A - 230V / 50Hz
	1 × 3 HP single speed
n pump	W-EC pump (0.25 kW)
	3 kW
x / panel	Gecko (IN.YE-3) / SmartTouch
control panel	-
itization	Ozmix™ system (Ozone + mixer)
filter	2 × MicroPlus antibacterial
ain jets	2 × 1 lighting
e system	1 zone: Central and Rim lighting 2 zone: Corner lighting
tem	Aquasoul™ 2.1
a control	SmartPhone app with wifi connection
ver	standard - 12 cm

system	built-in water analyzer	
e system	lighting jets	
pump		
step prepared to heat pump location		

Deluxe Edition Options

Smart- In step prepared to heat pump location

3 + 2 years for plumbing



Waterproofspeakers



Ultra soft pillows

ACRYLIC







Midnight canyon

SIDE COVER

brown











ATLAS LIFE

2 150 × 2 150 × 865 mm 1 reclining place, 5 sitting places



Frame Side cover Reinforcem Insulation Total numbe Infinity Min / Opt. p Pumps

Premium Edition

WIS Inline s Light-zone 3 kW heat p Smart- In s

Deluxe Edition Options

3 kW heat pump Smart- In step prepared to heat pump location

Guarantee options 3 + 2 years for plumbing

3 + 4 years for plumbing

Deluxe Edition

Net weight / Water volume	391 kg / 1 100 l
Frame	WPS
Side cover	LightSide™ UV-proof wood textured
Reinforcement	Poli-MAX™
Insulation	Polyfoam (scandinavian 3.5 cm)
Total number of jets	43
Infinity jets	4
Min / Opt. power requirement	16A / 25A - 230V / 50Hz
Pumps	1 × 3 HP single speed
Circulation pump	W-EC pump (0.25 kW)
WOW system	electronic water diverter
Heater	3 kW
Control box / panel	Gecko (IN.YE-3) / SmartTouch
Auxiliary control panel	-
Water sanitization	Ozmix™ system (Ozone + mixer)
Cartridge filter	2 × MicroPlus antibacterial
Flat fountain jets	-
Waterfall	1 lighting
Light-zone system	1 zone: Central and Rim lighting 2 zone: Corner lighting
Sound system	Aquasoul™ 2.1
Remote spa control	SmartPhone app with wifi connection
Thermo cover	standard - 12 cm

e system	built-in water analyzer
e system	lighting jets
t pump	
step prepared to heat pump location	

Wellis" -12

WOW system - electronic water diverter with pulsar function



ACRYLIC







Midnight canyon

SIDE COVER

brown









MAKALU LIFE

2 150 × 2 150 × 865 mm 2 reclining place, 3 sitting places



Deluxe Edition Net weight /

Frame Side cover

Reinforcem

Insulation Total numbe

Infinity

Min / Opt. p Pumps

Circulation

WOW system Heater

Control box

Auxiliary co Water sanit

Cartridge fi Flat fountai

Waterfall

Light-zone

Sound syste Remote spa Thermo cov

Premium Edition

WIS Inline Light-zone 3 kW heat p Smart- In st

3 kW heat pump

Guarantee options

t / Water volume	393 kg / 1 070 l
	WPS
	LightSide™ UV-proof wood textured
ment	Poli-MAX™
	Polyfoam (scandinavian 3.5 cm)
ber of jets	51
jets	4
power requirement	16A / 25A - 230V / 50Hz
	1 × 3 HP single speed
n pump	W-EC pump (0.25 kW)
em	electronic water diverter
	3 kW
x / panel	Gecko (IN.YE-3) / SmartTouch
control panel	_
itization	Ozmix™ system (Ozone + mixer)
filter	2 × MicroPlus antibacterial
ain jets	-
	1 lighting
e system	1 zone: Central and Rim lighting 2 zone: Corner lighting
tem	Aquasoul™ 2.1
oa control	SmartPhone app with wifi connection
over	standard - 12 cm

system	built-in water analyzer
e system	lighting jets
pump	
step prepared to heat pump location	

Ultra soft pillows



New Wellis Crystal System

Deluxe Edition Options

Smart- In step prepared to heat pump location

3 + 2 years for plumbing 3 + 4 years for plumbing



Sterling silver

ACRYLIC





SIDE COVER

brown



grey







MANDALA LIFE

2 150 × 2 150 × 865 mm 7 sitting places



Net weight Frame Side cover Reinforcem Insulation Total numbe Infinity Min / Opt. p

Pumps Circulation

WOW system

Heater Control box

Auxiliary co Water sanit

Cartridge fi

Flat fountai Waterfall

Light-zone

Sound syste Remote spa Thermo cov

Premium Edition

WIS Inline Light-zone 3 kW heat p Smart- In s

Deluxe Edition Options

3 kW heat pump Smart- In step prepared to heat pump location

Guarantee options

3 + 2 years for plumbing 3 + 4 years for plumbing

Deluxe Edition

t / Water volume	388 kg / 1 125 l
	WPS
	LightSide™ UV-proof wood textured
nent	Poli-MAX™
	Polyfoam (scandinavian 3.5 cm)
ber of jets	42 jets
jets	2
power requirement	16A/25A - 230V/50Hz
	1 × 3 HP single speed
n pump	W-EC pump (0.25 kW)
em	electronic water diverter
	3 kW
x / panel	Gecko (IN.YE-3) / SmartTouch
control panel	_
itization	Ozmix™ system (Ozone + mixer)
filter	2 × MicroPlus antibacterial
ain jets	_
	2 small, lighting
e system	1 zone: Central and Rim lighting 2 zone: Corner lighting
tem	Aquasoul™ 2.1
a control	SmartPhone app with wifi connection
ver	standard - 12 cm

system	built-in water analyzer
e system	lighting jets
pump	
step prepared to heat pump location	

2 lighting waterfall



2 infinity jets and intensive neck massage

ACRYLIC







Midnight canyon

SIDE COVER

brown



grey





Net weight Frame Side cover Reinforceme Total numbe Opt. power Min. power Pumps

Circulation Heater Control box Auxiliary con Water saniti Cartridge fil Laminar four Waterfall Led lights Sound syste Aromatic the SmartPhone Scandinavie Heat exchang

Options

3 kW heat pump

Guarantee options



OLYMPUS LIFE

3 540 × 2 300 × 980 mm 2 reclining places, 7 sitting places



/ Water volume	900 kg / 2 331 l
	Stainless steel
	HorizontSide™ UV-proof wood textured
nent	Fiberglass reinforced
er of jets	88
requirement	3 × 25A / 400V / 50Hz
requirement*	3 × 16A / 400V / 50Hz
	1 × 3 HP, double speed
	2 × 2 HP single speed
	1 × 3 HP, single speed
pump	1 × 1.25 HP (1,1 kW)
	3 kW
c / panel	Gecko (IN.YT-8) / SmartTouch
ontrol panel	1×1 button + 1×4 buttons
tization	0zmix™ System
ilter	3 × MicroPlus
untain jets	2 × 1 lighting
	1 × lighting
	20 × exclusive LEDs + lighting jets
tem	Aquasoul™ Pro 4.1 Pop-Up
herapy	Liquid Aroma (without fragrance)
ne app - wifi connection	standard
ien Insulation	standard
nger preparation	standard



7 sitting places



Smart- In step prepared to heat pump location

3 + 2 years for plumbing 3 + 4 years for plumbing

Body flow and Intenso reclining place

ACRYLIC



SIDE COVER









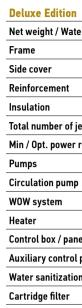


PALERMO LIFE

2 180 × 2 180 × 900 mm 2 reclining places, 3 sitting place



70



3 kW heat pump

3 kW heat pump

Guarantee options

Betaxe Eartion	
Net weight / Water volume	335 kg / 1 175 l
Frame	WPS
Side cover	HorizontSide™ UV-proof with W-Side corner
Reinforcement	Poli-MAX™
Insulation	Polyfoam (scandinavian 3.5 cm)
Total number of jets	42 jets
Min / Opt. power requirement	25A / 3 x 16A - 230V / 50Hz
Pumps	2 × 3 HP - single speed
Circulation pump	W-EC pump (0.25 kW)
WOW system	_
Heater	3 kW
Control box / panel	Gecko (IN.YE-3) / Easy7
Auxiliary control panel	-
Water sanitization	Ozmix™ system (Ozone + mixer)
Cartridge filter	1 × MicroPlus antibacterial
Flat fountain jets	2 × 1 lighting
Waterfall	1 small, lighting
Light-zone system	1 zone: Exclusive spot and Rim lighting
Sound system	MyMusic™ 2.0
Remote spa control	SmartPhone app with wifi connection
Thermo cover	standard - 12 cm

Premium Edition

Smart- In step prepared to heat pump location

Deluxe Edition Options

Smart- In step prepared to heat pump location

3 + 2 years for plumbing

3 + 4 years for plumbing






Neck massage



Soft pillows

ACRYLIC







Midnight canyon

SIDE COVER

brown





grey

71







MALAGA LIFE

2 180 × 2 180 × 900 mm 1 reclining place, 5 sitting places



Net weight Frame Side cover Reinforcem Insulation Total numb Min / Opt. Pumps Circulation WOW syste Heater Control box Auxiliary co Water sanit Cartridge Flat fountai

Light-zone Sound syste Remote spa Thermo cov

Waterfall

Premium Edition

3 kW heat pump Smart- In step prepared to heat pump location

Deluxe Edition Options

3 kW heat pump Smart- In step prepared to heat pump location

Guarantee options

3 + 2 years for plumbing 3 + 4 years for plumbing

Deluxe Edition

nt / Water volume	335 kg / 1 200 l
	WPS
r	HorizontSide™ UV-proof with W-Side corner
ment	Poli-MAX™
1	Polyfoam (scandinavian 3.5 cm)
ber of jets	40 jets
power requirement	25A / 3 x 16A - 230V / 50Hz
	2 × 3 HP - single speed
n pump	W-EC pump (0.25 kW)
tem	_
	3 kW
ox / panel	Gecko (IN.YE-3) / Easy7
control panel	_
itization	Ozmix™ system (Ozone + mixer)
filter	1 × MicroPlus antibacterial
ain jets	3 × 1 lighting
	1 small, lighting
e system	1 zone: Exclusive spot and Rim lighting
stem	MyMusic™ 2.0
pa control	SmartPhone app with wifi connection
over	standard - 12 cm


Neck massage



Body flow massage seat

ACRYLIC







Midnight canyon

SIDE COVER

brown



grey

* California Energy Commision data: water 39 °C, air 17 °C, filtering 1×2 hour. Based on Wellis measurements with heat pump.







LIMA LIFE 2180 × 2180 × 900 mm

7 sitting places



74

Deluxe Edition Net weight Frame Side cover Reinforcem Insulation Total numbe Min / Opt. p Pumps Circulation WOW system Heater Control box Auxiliary co Water sanit Cartridge fi^j

Premium Edition

3 kW heat pump

3 kW heat pump

Guarantee options

3 + 2 years for plumbing

3 + 4 years for plumbing

Net weight / Water volume	335 kg / 1 300 l
Frame	WPS
Side cover	HorizontSide™ UV-proof with W-Side corner
Reinforcement	Poli-MAX™
Insulation	Polyfoam (scandinavian 3.5 cm)
Total number of jets	40 jets
Min / Opt. power requirement	25A / 3 x 16A - 230V / 50Hz
Pumps	2 × 3 HP - single speed
Circulation pump	W-EC Pump (0.25 kW)
WOW system	_
Heater	3 kW
Control box / panel	Gecko (IN.YE-3) / Easy7
Auxiliary control panel	_
Water sanitization	Ozmix™ system (Ozone + mixer)
Cartridge filter	1 × MicroPlus antibacterial
Flat fountain jets	2 × 1 lighting
Waterfall	1 small, lighting
Light-zone system	1 zone: Exclusive spot and Rim lighting
Sound system	MyMusic™ 2.0
Remote spa control	SmartPhone app with wifi connection
Thermo cover	standard - 12 cm

Smart- In step prepared to heat pump location

Deluxe Edition Options

Smart- In step prepared to heat pump location

* California Energy Commision data: water 39 °C, air 17 °C, filtering 1×2 hour. Based on Wellis measurements with heat pump.







SIDE COVER

brown



grey

75



Lighting waterfall



Neck massage

ACRYLIC







MANHATTAN LIFE

2 010 × 1 530 × 850 mm 1 reclining place, 2 sitting places



Net weight Frame Side cover Reinforcem Insulation Total numbe Min / Opt. p Pumps Circulation WOW system Heater Control box Auxiliary co Water sanit Cartridge fi^j Flat fountai Waterfall Light-zone Sound syste Remote spa Thermo cov

Premium Edition

3 kW heat pump

3 kW heat pump

Guarantee options

* California Energy Commision data: water 39 °C, air 17 °C, filtering 1×2 hour. Based on Wellis measurements with heat pump.

Deluxe Edition

t / Water volume	280 kg / 560 l
	WPS
	HorizontSide™ UV-proof with W-Side corner
ment	Poli-MAX™
	Polyfoam (scandinavian 3.5 cm)
ber of jets	30 jets
power requirement	16A / 25A - 230V / 50Hz
	1 × 3 HP - single speed
n pump	W-EC pump (0.25 kW)
em	-
	3 kW
x / panel	Gecko (IN.YE-3) / Easy7
control panel	-
itization	Ozmix™ system (Ozone + mixer)
filter	1 × MicroPlus antibacterial
ain jets	2 × 1 lighting
	-
e system	1 zone: Exclusive spot and Rim lighting
tem	MyMusic™ 2.0
oa control	SmartPhone app with wifi connection
over	standard - 12 cm

Smart- In step prepared to heat pump location

Deluxe Edition Options

Smart- In step prepared to heat pump location

3 + 2 years for plumbing

3 + 4 years for plumbing




Neck massage



Lighting fountains

ACRYLIC





brown

SIDE COVER



grey







BUDAPEST LIFE

2 000 × 2 000 × 890 mm 2 reclining place, 3 sitting places



Frame Side cover Reinforcem Insulation Total numbe Min / Opt. p[,] Pumps Circulation WOW system Heater Control box Auxiliary co Water sanit Cartridge fi^j Flat fountai Waterfall Light-zone Sound syste Remote spa

Premium Edition

3 kW heat pump

3 kW heat pump

Guarantee options

3 + 2 years for plumbing

Deluxe Edition

Net weight / Water volume	236 kg / 1 100 l
Frame	WPS
Side cover	HorizontSide™ UV-proof with W-Side corner
Reinforcement	Poli-MAX™
Insulation	Polyfoam (scandinavian 3.5 cm)
Total number of jets	42 jets
Min / Opt. power requirement	16A /25A - 230V / 50Hz
Pumps	1 × 3 HP - single speed
Circulation pump	W-EC pump (0.25 kW)
WOW system	_
Heater	3 kW
Control box / panel	Gecko (IN.YE-3) / Easy7
Auxiliary control panel	_
Water sanitization	Ozmix™ system (Ozone + mixer)
Cartridge filter	1 × MicroPlus antibacterial
Flat fountain jets	-
Waterfall	_
Light-zone system	1 zone: Exclusive spot and Rim lighting
Sound system	MyMusic™ 2.0
Remote spa control	SmartPhone app with wifi connection
Thermo cover	standard - 12 cm

Smart- In step prepared to heat pump location

Deluxe Edition Options

Smart- In step prepared to heat pump location

3 + 4 years for plumbing

Foot massage for 3 person

Focus reclining place

ACRYLIC







Midnight canyon

SIDE COVER






brown

grey

* California Energy Commision data: water 39 °C, air 17 °C, filtering 1×2 hour. Based on Wellis measurements with heat pump.











PRAGUE LIFE

2000×2000×900 mm 1 reclining places, 5 sitting places



Deluxe Edition Net weight Frame Side cover Reinforcem Insulation Total numbe Min / Opt. Pumps Circulation WOW system Heater Control box Auxiliary co Water sanit Cartridge f Flat fountai Waterfall Light-zone

> Sound syste Remote spa Thermo cov

Premium Edition

3 kW heat pump

3 kW heat pump

Guarantee options

t / Water volume	226 kg / 1 200 l
	WPS
r	${\sf HorizontSide}^{{\sf T}{\sf M}}{\sf UV}{\sf -}{\sf proof}{\sf with}{\sf W}{\sf -}{\sf Side}{\sf corner}$
ment	Poli-MAX™
I	Polyfoam (scandinavian 3.5 cm)
ber of jets	50 jets
power requirement	16A /25A - 230V / 50Hz
	1 × 3 HP - single speed
n pump	W-EC pump (0.25 kW)
em	-
	3 kW
ox / panel	Gecko (IN.YE-3) / Easy7
control panel	-
itization	Ozmix™ system (Ozone + mixer)
filter	1 Superfine
ain jets	2 × 1 lighting
e system	1 zone: Exclusive spot and Rim lighting
stem	MyMusic™ 2.0
pa control	SmartPhone app with wifi connection
over	standard - 12 cm

-

Focus massage seat



Smart- In step prepared to heat pump location

Deluxe Edition Options

Smart- In step prepared to heat pump location

3 + 2 years for plumbing

3 + 4 years for plumbing

Intesive calf massage

ACRYLIC







Midnight canyon

SIDE COVER

brown





* California Energy Commision data: water 39 °C, air 17 °C, filtering 1×2 hour. Based on Wellis measurements with heat pump.







LUGANO LIFE

2 300 × 2 300 × 900 mm 1 reclining places, 5 sitting places



Net weight Frame Side cover Reinforcem Insulation Total numbe Min / Opt. p[,] Pumps Circulation WOW system Heater Control box

Premium Edition

3 kW heat pump

3 kW heat pump Smart- In step prepared to heat pump location

Guarantee options

3 + 2 years for plumbing

3 + 4 years for plumbing

* California Energy Commision data: water 39 °C, air 17 °C, filtering 1×2 hour. Based on Wellis measurements with heat pump.

Deluxe Edition

Net weight / Water volume	387 kg / 1 400 l
Frame	WPS
Side cover	HorizontSide™ UV-proof wood textured
Reinforcement	Poli-MAX™
Insulation	Polyfoam (scandinavian 3.5 cm)
Total number of jets	52 jets
Min / Opt. power requirement	25A / 3 x 16A - 230V / 50Hz
Pumps	2 × 3 HP - single speed
Circulation pump	W-EC pump (0.25 kW)
WOW system	_
Heater	3 kW
Control box / panel	Gecko (IN.YE-3) / Easy7
Auxiliary control panel	_
Water sanitization	0zmix™ system (0zone + mixer)
Cartridge filter	3 Superfine
Flat fountain jets	2 × 1 lighting
Waterfall	_
Light-zone system	1 zone: Exclusive spot and Rim lighting
Sound system	MyMusic™ 2.0
Remote spa control	SmartPhone app with wifi connection
Thermo cover	standard - 12 cm

Smart- In step prepared to heat pump location

Deluxe Edition Options

Intenso massage seat

Focus massage seat

ACRYLIC







SIDE COVER

brown





grey









VIENNA LIFE 2 300 × 2 300 × 900 mm 7 sitting places

1 ife

Frame Side cover Reinforcem Insulation Total numbe Min / Opt. p Pumps Circulation WOW system Heater Control box Auxiliary co Water sanit Cartridge fi^j Flat fountai Waterfall Light-zone Sound syste Remote spa Thermo cov

Premium Edition

3 kW heat pump

3 kW heat pump

Guarantee options

* California Ener

Deluxe Edition

Net weight / Water volume	226 kg / 1 300 l
Frame	WPS
Side cover	HorizontSide™ UV-proof wood textured
Reinforcement	Poli-MAX™
Insulation	Polyfoam (scandinavian 3.5 cm)
Total number of jets	62 jets
Min / Opt. power requirement	25A / 3 x 16A - 230V / 50Hz
Pumps	2 × 3 HP - single speed
Circulation pump	W-EC pump (0.25 kW)
WOW system	_
Heater	3 kW
Control box / panel	Gecko (IN.YE-3) / Easy7
Auxiliary control panel	_
Water sanitization	Ozmix™ system (Ozone + mixer)
Cartridge filter	3 Superfine
Flat fountain jets	2 × 1 lighting
Waterfall	_
Light-zone system	1 zone: Exclusive spot and Rim lighting
Sound system	MyMusic™ 2.0
Remote spa control	SmartPhone app with wifi connection
Thermo cover	standard - 12 cm

Smart- In step prepared to heat pump location

Deluxe Edition Options

Smart- In step prepared to heat pump location

3 + 2 years for plumbing

3 + 4 years for plumbing

ergy Commision data: water 39 °C, air 17 °C, filtering 1×2 hour. Based on Wellis m	neasurements with heat pump.
--	------------------------------




Intensive hip massage



Wellis Dome

ACRYLIC







Midnight canyon

SIDE COVER



brown



85







Options

3 kW heat pump

Guarantee options

3 + 4 years for plumbing

RIO GRANDE LIFE

6 000 × 2 350 × 1 470 mm 1 reclining places, 4 sitting places



Net weight / Water volume	1 300 kg / 6 600 l
Frame	Stainless steel
Side cover	HorizontSide™ or semi-inground
Reinforcement	Fiberglass reinforced
Total number of jets	40
Opt. power requirement (hydro m.) Min. power requirement*	1 × 40A / 230V / 50Hz 1 × 20A / 230V / 50Hz
Opt. power req. Min. power req.* (swim spa)	W-flow: 3 × 16A / 400V / 50Hz, Turbine: 1 ×32A / 230V / 50Hz W-flow: 1 × 35A / 230V / 50Hz, Turbine: 1 × 25A / 230V / 50Hz
Pumps (hydro massage)	2×3 HP, single speed + circ. pump (0.25 kW),
Pumps (swim spa)	3 × 3 HP, double speed / Turbine + circ. pump (1.1 kW)
Heater	2 x 3 kW
Control box / panel	Gecko (IN.YE-3 + IN.YE-8) / 2 × SmartTouch
Auxiliary control panel	-
Water sanitization	0zmix™ System
Cartridge filter	1 + 2 SuperFine
Laminar fountain jets	3 + 6 lighting
Waterfall	1 × lighting
Led lights	2 × 16 exclusive LEDs + illuminated control valves
Sound system	AquaSoul™ Pro 4.1
Aromatic therapy	Liquid Aroma (without fragrance)
SmartPhone app - wifi connection	standard
Scandinavian insulation	standard
Heat exchanger preparation	standard
Swimming stick	standard



W-flow system



3 + 2 years for plumbing

Turbine system

ACRYLIC



SIDE COVER



* If the minimum current is connected, the massage motor(s) and the heating unit cannot be operated at the same time.





AMAZONAS LIFE

5 500 × 2 350 × 1 470 mm 2 sitting places



Net weight Frame Side cover Reinforceme Total numbe Opt. power Min. power Pumps (hyd Pumps (swi Heater Control box Auxiliary cor Water sanitiz Cartridge fil Laminar fou Waterfall Led lights Sound syste Aromatic th SmartPhone Scandinavia Heat exchan Swimming s

Options

3 kW heat pump

Guarantee options

3 + 2 years for plumbing 3 + 4 years for plumbing

: / Water volume	1 250 kg / 8 000 l
	Stainless steel
	HorizontSide™ or semi-inground
nent	Fiberglass reinforced
er of jets	27
requirement rrequirement*	W-flow: 3 × 20A / 400V / 50Hz, Turbine: 3 × 16A / 400V / 50Hz W-flow: 1 × 35A / 230V / 50Hz, Turbine: 1 × 20A / 230V / 50Hz
dro massage)	1 × 3 HP, single speed + circ. pump (1.1 kW)
vim spa)	3 × 3 HP, double speed / Turbine
	3 kW
x / panel	Gecko (IN.YE-8) / SmartTouch
ontrol panel	-
tization	0zmix™ System
ilter	4 × SuperFine
untain jets	2 × 3 lighting
	-
	1 × 25 exclusive LEDs + illuminated control valves
tem	AquaSoul™ Pro 4.1
herapy	-
ne app - wifi connection	standard
ian insulation	standard
inger preparation	standard
stick	standard



W-flow system



Turbine system

ACRYLIC



SIDE COVER



* If the minimum current is connected, the massage motor(s) and the heating unit cannot be operated at the same time.





DANUBE LIFE 4 500 × 2 350 × 1 470 mm

2 sitting places



Net weight Frame Side cover Reinforcem Total numbe Opt. power Min. power Pumps (hyd Pumps (swi Heater Control box Auxiliary co Water sanit Cartridge fi Laminar fou Waterfall Led lights

Sound syste Aromatic the SmartPhone Scandinavia Heat exchar Swimming

Options

Guarantee options

t / Water volume	1 047 kg / 5 913 l
	Stainless steel
	HorizontSide™ or semi-inground
nent	Fiberglass reinforced
per of jets	24
r requirement r requirement*	W-flow: 3 × 20A / 400V / 50Hz, Turbine: 3 × 16A / 400V / 50Hz W-flow: 3 × 16A / 400V / 50Hz, Turbine: 1 × 20A / 230V / 50Hz
dromassage)	1 × 3 HP, single speed + circ. pump
vim spa)	3 × 3 HP, double speed / Turbine
	3 kW
x / panel	Gecko (IN.YE-8) / SmartTouch
control panel	-
itization	Ozmix™ System
filter	2 × SuperFine
ountain jets	2 × 3 lighting
	-
	18 × exclusive LEDs + illuminated control valves
tem	AquaSoul™ Pro 4.1
herapy	-
ne app - wifi connection	standard
ian insulation	standard
anger preparation	standard
stick	standard



W-flow system



3 kW heat pump

3 + 2 years for plumbing 3 + 4 years for plumbing

Turbine system

ACRYLIC



Sterling silver

SIDE COVER



* If the minimum current is connected, the massage motor(s) and the heating unit cannot be operated at the same time.

ACCESSORIES

Sometimes we don't even notice these practicality dazzles everyone. Choose special A detailed list of our accessories will be small things, but we can't live without them. They facilitate the use of hot tubs and their massage experience!

accessories and experience an unforgettable available in early 2023.







The products included in the catalogue are for illustration purposes only, and may not always match the specifications of the advertised product. Wellis reserves the right to modify the products – including the product range – without prior notice, since they are valid at the time they are delivered to the printing press. We may not be made responsible for printing errors.

wellis.com